

AVIAN COCCIDIOSIS: RECENT ADVANCES IN ALTERNATIVE CONTROL STRATEGIES AND VACCINE DEVELOPMENT

Hanem Fathy Khater¹, Hocine Ziam², Asghar Abbas³, Rao Zahid Abbas⁴, Muhammad Asif Raza³, Kashif Hussain², Eman Z Younis⁵, Ibrahim Taha Radwan⁶ and Abdelfattah Selim⁷

 ¹Department of Parasitology, Faculty of Veterinary Medicine, Benha University, Egypt.
 ²Biotechnologies, Environment and Health Laboratory, Saad Dahlab University, Blida 1, BP 270, 9060 Ouled Yaich, Blida, Algeria.
 ³Faculty of Veterinary and Animal Sciences, Muhammad Nawaz Sharif University of Agriculture, Multan, Pakistan.
 ⁴Department of Parasitology, University of Agriculture, Faisalabad, Pakistan.
 ⁵Department of Biology, Faculty of Arts and Sciences-Ghemines, University of Benghazi, Benghazi, Libya;
 ⁶Supplementary General Sciences Department, Faculty of Oral and Dental Medicine, Future University in Egypt, Cairo, Egypt.

⁷Department of Animal Medicine (Infectious Diseases), Faculty of Veterinary Medicine, Benha University, Egypt.

*Corresponding author: hanemkhater@gmail.com, hanem.salem@fvtm.bu.edu.eg

ABSTRACT

Coccidiosis induces huge economic losses to poultry production. Its control through anticoccidial live vaccines and drugs has been very successful with some limitations because of the cost of production of live vaccines, drug resistance, and residues representing public health concerns. Consequently, there is a crucial need for drug-free production of foods. Useful strategies include environmental, immunological, and genetic approaches; feed additives are recent attitudes involving probiotics, synbiotics, organic acids, phytobiotics as essential oils, antioxidants, and nanobiotics (nanoparticles). A combination of such additives is a recent useful trend. Transgenic *Eimeria* parasite could fill in the gap in the control of chicken coccidiosis as an efficient anticoccidial vaccine with improved protective efficacy using multiple vaccine antigens. Alternatives justify further studies as therapeutic or prophylactic anticoccidial agents. Full biological and toxicology profiles are crucial for the promising materials which deserve to be applied on a larger scale.

Keywords: Vaccination, Transgenic Eimeria, Botanicals, Essential oils, Probiotics, Synbiotics, Organic acids, Nanoparticles.

Article History (2020-0308) || Received: 20 Mar 2020 || Revised: 15 Apr 2020 || Accepted: 30 Apr 2020 || Published Online: 03 May 2020

INTRODUCTION

Poultry plays an important role in the food industry in terms of meat and eggs fulfilling the demand of the populations of the world (Belova et al. 2012). The total poultry production market in the world differs from geographical regions which increased in Asian countries as compared to Australia and New Zealand. In recent years, the world total chicken production market dominated over by China, USA, Brazil, Russia, Mexico, India, and Pakistan (Food and Agriculture Organization 2014, Putri et al. 2018). The poultry production reached up to 42 billion broilers annually; however, coccidiosis induces economic losses worldwide reaching up to US\$ 3 billion due to poor growth performance and treatment intervention costs (Blake and Tomley 2014). Avian coccidiosis is a highly pathogenic protozoan disease infecting 5-70% commercialized poultry production systems (Du and Hu 2004), especially in developing countries like Egypt and Pakistan (Al-Gawad et al. 2012, Abbas et al. 2017).

The intestinal health of birds is very important depends on biosecurity, management, pathogens, microbiota balance, water quality, and excess of nutrients (Oviedo-Rondón et al. 2019), however, disruptions in the gastrointestinal tract (GIT) caused by parasites (Khater 1993, Abbas et al. 2015) are adversely reflected on digestion, absorption, metabolism, and immunity of birds (Svihus 2014).

Major *Eimeria* species infecting chicken include *E. brunetti*, *E. acervulina*, *E. maxima*, *E. necatrix*, *E. mitis*, *E. praecox*, and *E. tenella* (Abbas et al. 2015). *Eimeria* spp. penetrate the intestinal cells of the host at different sites damaging the intestinal walls resulting in great economic losses due to poor absorption, reduced weight gain, bloody diarrhea, poor feed conversion ratio, and dehydration (Alzahrani et al. 2016, Pawestri et al. 2020) Moreover, stress



caused by routine viral vaccinations influences the incidence and severity of protozoal diseases, especially *Eimeria* spp. on non-treated Balady (native breed) chickens (Ramadan et al. 2015).

Eimeria life cycle includes sporogony, an exogenous stage, and schizogony, an endogenous stage, (Blake and Tomley 2014). Sporulation of oocysts occurs under standard environmental conditions like humidity, oxygen, and favorable temperature that maximally require 24 to 36 hours. Infection occurs after the ingestion of sporulated oocysts found in litter, feed, and water systems (Sundar et al. 2017). Excystation occurs in the digestive tract by a chemical process where sporozoites are emerged out from sporocysts which invade the intestine. Merozoites converted into schizonts through asexual reproduction and merozoite formations occur from schizonts through merogony. Merozoites penetrate the epithelial cells and convert to micro and macrogametes through the second merogony/schizogony stage. Zygote development occurs through the fusion of micro and macrogametes. Encystation of zygote led to the formation of the oocyst. The oocyst comes out in the feces via the rupturing of the host cell at the maturation stage. Clinical signs appear followed by great economic losses (Dalloul and Lillehoj 2005; Ali et al. 2014a, 2015).

Antimicrobial feed additives as antibiotic growth promoters (AGP) had been used in poultry production to inhibit bacterial infections and promote growth; however, there is an increased pressure to remove AGP in poultry production. Some natural feed additives induce positive effects on broiler chickens' intestinal health and improve growth performance if combined with complementary biosecurity practices in case of AGP-free poultry production (McKnight et al. 2019). Successful control of coccidiosis occurs through anticoccidial vaccines and drugs (Abbas et al. 2012, Kadykalo et al. 2017, Akanbiand and Taiwo 2020). However, with some limitations because of the cost of production of live vaccines, and drug resistance and residues representing a public health concern (Peek and Landman 2011, Mund et al. 2017). Therefore, the present review aims to focus on the current situation of coccidial control and shed more light on alternative control strategies to treat and prevent coccidiosis as environmental, immunological and genetic control, as well as feed additives including probiotics, synbiotics, organic acids, phytobiotics like essential oils, antioxidants, and nanoparticles.

1. Conventional Control

1.1. *Anticoccidial drugs*: Anticoccidial drugs are the main pillar in the coccidiosis control program including chemicals as Amprolium, Clopidol, and Halofuginone which directly involved in the metabolism of parasites especially coccidian species. The other class of anticoccidial drugs is Ionophores such as Salinomycin, Maduramycin, and Sulphanilamide arresting the ion transport channels and hinder the osmotic balance of the parasite (Abbas et al. 2011a, 2012). However, the excessive use of anticoccidial drugs has resulted in the development of resistant strains of *Eimeria* species (Rahman and Mohsin 2019). Furthermore, the continuous usage of such drugs led to the toxic effects on birds (Sundar et al. 2017) and food residues inducing deleterious effects on human health (Mund et al. 2017).

1.1.1 *Development of Resistance:* Factors responsible for the development of anticoccidial drug resistance could be classified into genetic, biological, and operational factors. Genetic factors include the diversity of populations according to their genetic makeup, numbers of genes, and resistance alleles (Pinard-van der Laan et al. 2003). Biological factors include host-parasite relationships (Sangster 2001). Operational factors, for instance, drug quality, composition, dose, frequency, and method of application (Abbas et al. 2011a), and the condition of the bedding, which remains wet in places, creating a nursery of sporulated oocysts for permanent re-infection of the animals despite therapy promoting permanent contact between the drugs and the coccidia and thus the development of resistance (De Gussem 2011). The chemical structures of some anticoccidial drugs and compounds are shown in Fig 1.

1.1.2. *Managing Anticoccidial Resistance*: Strategies to reduce resistance to anticoccidial drugs represent a crucial need. Reducing permanent re-infections by improving husbandry conditions in poultry under anticoccidial prevention or treatment reduces the drug resistance of *Eimeria* spp. Most poultry producers may use rotation (Blake and Tomley 2014), a combination of anticoccidial drugs (Peek and Landman 2011) or even a shuttle program to shift from one chemical to another in the same season to minimize resistance.

Many attempts during the last two decades have been made to develop efficient novel approaches for the prevention and treatment of coccidiosis that would be economically applicable and could avoid the development of resistance. Such options will be discussed in the following sections.

2. Environmental Control

Poor management and unhygienic conditions increase the incidence of poultry coccidiosis (Khan et al. 2006). Adaptation of better environmental practices plays an important role in managing and reducing the occurrence of diseases. The best poultry housing practices include managing wet litter, routine cleaning, and prevention of overcrowding to reduce stress and the chance of coccidia infection (Fanatico 2006) at the farm level.



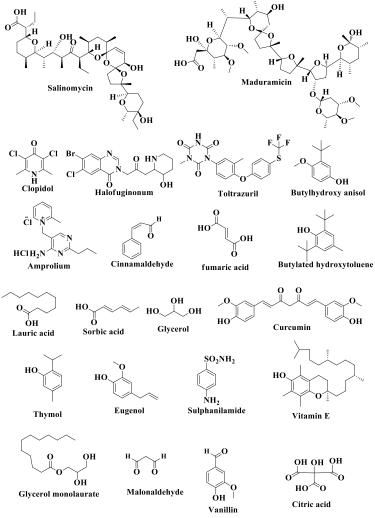


Fig. I: Chemical structures of some anticoccidial drugs and compounds.

3. Immunological and genetic manipulations

3.1. *Vaccines*: The first successful commercial anticoccidial vaccine was produced in 1952 containing live, nonattenuated *E. tenella* oocysts. After that in 1974, precocious lines of coccidia were developed to facilitate the development of the first attenuated anticoccidial vaccine. Even though attenuation of coccidia by embryo adaptation was first recorded in the UK in 1972, an embryo-adapted line of *E. tenella*, in the Czech Republic in 1992, was incorporated with precocious lines of some other species under the trade name Livacox®. Currently, the formulations of commercially available live vaccines for poultry are based upon the scientific principles established for the CocciVac®, Paracox®, or Livacox® vaccines (Williams 2002).

Vaccination is an effective and successful method against coccidiosis because vaccines provide a high level of protection against coccidiosis and replace the populations of *Eimeria* which reduces the drug resistance problem in chickens (Fitz-Coy 2005, Peek and Landman, 2005, Akanbi and Taiwo 2020). The problem is the promising vaccines in one country might not be effective in the other parts of the world because of geographical variations of *Eimeria* strains and the complexity of *the Eimeria* life cycle. This challenged scientists to prevent vaccination failures with complete oocysts and the identification of potentially immunogenic protein as a promising candidate for vaccine production (Blake et al. 2011, Zhang et al. 2014). Furthermore, the use of live vaccines may also trigger coccidiosis outbreaks in poorly managed production systems.

Even though non-attenuated and attenuated live vaccines were developed with satisfying outputs, they represent a great risk of inducing coccidiosis and/or selection of highly pathogenic strains by genetic recombination with wild strains (Chapman and Jeffers 2014). Although attenuated vaccines are safe, the cost of their productions is high due to the reduced fecundity of precocious parasite (Williams 2002), and 2-3 cycles of *Eimeria* are necessary for maximum acquired immunity (Blake et al. 2017). Treatment with UV- irradiated oocysts significantly reduced oocyst shedding



and maintained cecal mucosal integrity; moreover, the body weight was higher in chickens inoculated with irradiated oocysts than their non-irradiated counterparts (El-Ashram et al. 2019).

The effect of a local isolate and Houghton strain of *E. tenella* on clinical and growth parameters following challenges in chickens vaccinated with IMMUCOX and LIVACOX vaccines indicated that the vaccinated chickens overcame the effect of the virulent challenge by *E. tenella* including blood loss, reduction in feed intake and conversion ratio as well as weight loss (Akanbi and Taiwo 2020).

3.2. *Immunogenic protein*: A good alternative includes identification of potentially immunogenic protein as candidates for a vaccine against avian coccidiosis; the first identified antigens are proteins secreted by some organelles of *Eimeria* parasite (Blake et al. 2011, Zhang et al. 2014) followed by complementary DNA expression library immunization screening known vaccine antigens from *Eimeria* sporozoites (Yang et al. 2017). From both origins, more than 20 proteins were used in vaccination trials, with good protection against homologous and heterologous challenge (Blake et al. 2011, Li et al. 2013, 2018, Hoan et al. 2014, Liu et al. 2018), although the protection is higher with the recombinant antigens (Kundu et al. 2017, Li et al. 2018); fortunately, some of them are commercially available. The protection inhibits parasite invasion; increases body weight gain, anticoccidial index, antibody (IgG) titer, CD4+ T cells, and IFN- responses; and reduces oocyst shedding and gut lesion, reviewed by Abiodun and Matthew (2020).

Proteomic analysis of *E. tenella* as unsporulated and sporulated oocyst, sporozoite, and 2^{nd} generation merozoite revealed specific proteins in each stage whereas some other proteins are shared in all stages. During the parasite invasion, proteins RON2 and RON5 are expressed. Such proteins have been identified in *Toxoplasma gondii* and *E. tenella* and they may have a role in host adhesion during the process of invasion (Lal et al. 2009). *In silico analysis*, several epitopes resulted in a significantly predicted efficacy when a collection of epitope mapping of T-cell mediated antigenic determinants was applied to investigate promising epitopes from the sporozoite and merozoite stages (Ahmad et al. 2016).

3.3. *Transgenic Eimeria spp.:* The benefits of the identification of immunodominant antigens and their insertion into transgenic *Eimeria* spp. include host specificity and the large size of the genome, which can tolerate the insertion as well as expression of other antigens (Clark et al. 2012, Marugan-Hernandez et al. 2016, Fatoba and Adeleke 2020). Furthermore, vaccination with *E. tenella* elongation factor-1 α recombinant protein induces protective immunity against infections with *E. tenella* and *E. maxima* (Lin et al. 2017).

The stable and transient transfection systems are previously recognized in some other parasites like *Plasmodium falciparum* and *Toxoplasma gondii* (Qin et al. 2014). A stable transfection entails the integration of foreign DNA into the genome of a parasite via a homologous recombination mechanism where the foreign DNA expressed in the type of plasmid (Suarez et al. 2017).

Transfection protocols were developed for *Eimeria* parasites with sporozoites of *E. mitis*, *E. tenella*, and the merozoites of *E. necatrix* (Clark et al. 2008, Liu et al. 2008, Suarez and McElwain 2010, Qin et al. 2014, Duan et al. 2019). Even though transgenic *Eimeria* was produced though the restriction enzyme-mediated integration technique (Clark et al. 2008, Duanet al. 2019), such methodology might damage some crucial regions of the *Eimeria* genome (Qin et al. 2014, Fabota and Adeleke 2020). Such constraint could be improved with the use of a recent technology like CRISPR/Cas9 system which is non-applicable so far for *Eimeria* (Fabota and Adeleke 2020).

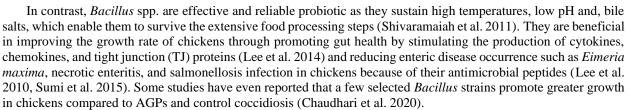
Currently, the transgenic *Eimeria* parasite as a vaccine delivery vehicle is highly appreciated. Transfection of antigens from different *Eimeria* species into the genome of a single transgenic species offers heterologous protection plus protection against parental infection and there is no interference in the expression of exogenous EmIMP1 and endogenous Et-IMP1 in the transgenic parasite (Tang et al. 2018, 2019). The vaccination with double transgenic *Eimeria* has improved body weight; elevated cellular responses and level of interferon-gamma (IFN- γ)-secreting lymphocytes; and reduced cecum lesion scores and oocyst output. The benefits of this new technology not only control coccidiosis however also some other parasitic and viral diseases (Marugan-Hernandez et al. 2016, Tang et al. 2016).

4. Feed additives

Feed additives used for controlling avian coccidiosis are summarized in Fig.2.

4.1. *Probiotics and Synbiotics:* Probiotics are beneficial living microorganisms like bacteria and yeast whereas prebiotics are indigestible fibers serving as food for probiotics. Probiotics such as *Lactobacillus* and *Bifidobacterium* spp. are popular in the agriculture industry because they stimulate immunity, increase feed digestibility, and control coccidiosis accordingly (Zhao and Kim 2015). Nonetheless, several factors as slow growth rate, sensitivity to high temperatures and acidic gut environment, less colonization in the small intestine, plus costly mass production would limit their use (Grant et al. 2018).





Lactobacillus-based probiotic enhanced immunity level against *E. acervulina* infection in broiler chicks (Dalloul et al. 2003). MitoMax, a commercial probiotic-containing *Saccharomyces boulardii*, and *Pediococcus acidilactici*, resulted in a humoral immune response (Lee et al. 2007). Symbiotic is a combination of probiotics and prebiotics. A symbiotic, Clostat [(HC SP Dry®, Kemin, Belgium), contains *Bacillus subtilis* 2 x 108 CFU/gm (as probiotic) + Lactose 99.8% (as prebiotic)] not only treated coccidiosis, however also increased body weight, gain, feed conversion ratio, serum total protein, albumin, and globulin; and reduced serum total cholesterol and triglycerides. So Clostat as a synbiotic has positive effects when administered either alone or in combination with diclazuril in broilers chickens infected with *E. acervulina* (Ali et al. 2015).

4.2. *Organic acids*: Acids have been used for different uses to treat birds with results surpassing the commercial drugs (Khater and Ramadan 2007, Khater et al. 2013, Adhikari et al. 2020). Organic acids are found naturally in animal and plant tissues as well as in the intestinal tract of animals, due to microbial fermentation. Organic acids are interconnected to the inhibition of bacterial growth (Khan and Iqbal 2016) and induced protective immunity against coccidiosis (Abdullahi et al. 2020)

Among the organic acids, short-chain fatty acids (SCFAs) are potential alternatives to AGPs (Ali et al. 2014a). SCFAs, such as butyric acid (BA), acetic acid, and propionic acid, are the products of bacterial fermentation of undigested carbohydrates in the intestine (Sakata 1987). Acetic (ethanoic) acid has antimicrobial properties (Chaveerach et al. 2004) and demonstrated excellent effects against chickens infected with *E. tenella* improving feed intake, weight gain, and reduced oocyst count. Its effect was comparable to amprolium, a reference commercial drug (Abbas et al. 2011b).

Glycerol monolaurate (GML), a compound formed from lauric acid and glycerol provides very promising results (Fortuoso et al. 2019). Butyric acid glycerides (BAG, Lactobutyrin) and clopidol had the potential to lower the severity and pressure of coccidial infection and maintain very low oocysts production, which is crucial for re-infection and maintaining immunity stimulated by the initial infection (Ali et al. 2014a). So, diet supplementation of SCFAs could be used for AGPs and anticoccidials free programs help in growth-promoting, antimicrobial, and immune stimulant effects (Ali et al. 2014a,b).

Organic acids have a bacteriostatic or bactericidal effect that may be because of a reduction in the intracellular pH through the entry of undissociated acids into the bacterial cell and consequent dissociation in the cytoplasm. Butyric acid has shown an increased expression of intestinal tight junction hence decreasing intestinal permeability. On the other hand, lactic acid bacteria ferment carbohydrates and produce lactic acid which lowers the pH and inhibits the growth of pathogenic microorganisms, for instance, *E. coli, Salmonella typhimurium*, and *C. perfringens*, reviewed by Adhikari et al. (2020). The mode of action of short SCFAs is summarized in Fig.3.

4.3. Phytobiotics: Botanicals are highly acceptable among consumers as they are a natural new class of additives based on plants and we call them here "phytobiotics". They enhance productivity through managing diarrhea and the elimination of pathogens in the gut and improve digestibility and nutrient absorption (Kubkomawa et al. 2013). Plant extracts including essential oils have several uses as safe antiparasitic alternatives comparable to commercial drugs used to treat birds (Seddiek et al. 2011, 2013, 2014; Khater et al. 2014). Botanicals, in general, comprise the complex structure of molecules reducing the risk of developing resistance (Khater 2012, 2013). They are highly efficient as synthetic drugs and vaccines and help in organic poultry production (Kiran et al. 2018; Abbas et al. 2019). A herbal complex (leaves of Azadirachta indica and Nicotiana tabacum, flowers of Calotropis procera and seeds of Trachyspermum ammi) significantly reduced the negative performance and pathogenic effects associated with E. tenella challenge at a level that was comparable with amprolium when using against a largely susceptible recent field isolate (Zaman et al. 2012). Allium spp. is widely used as a feed additive (Kothari et al. 2019). A commercial herbal formula contains Allium sativum, Urticadioica, Inula helenium, Glycyrrhiza glabra, Rosmarinus officinalis, Chelidonium majus, Thymus serpyllum, Tanacetum vulgare, and Coriandrum sativum, effectively controlled experimental coccidiosis in chickens and can be used successfully as a natural anticoccidial drug (Pop et al. 2019). Sugarcane (Saccharum officinarum L.) bagasse (left after juice extraction) derived polysaccharides act as an immunomodulatory and anticoccidial agent in commercial broilers (Awais et al. 2018).




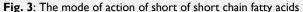


Fig. 2: Feed additives used for controlling avian coccidiosis



Different mushrooms possess diverse therapeutic properties including antibacterial and antiparasitic effects. Supplementation of two mushrooms, *Tremella fuciformis*, and *Lentinus edodes*, resulted in reduced oocyst shedding and improved weight gain in chickens infected with *E. tenella* (Guo et al. 2005). Cocciban, an herbal product, (1000 g/ton) effectively controlled a mixed infection with *Eimeria* spp. resulted in higher feed efficiency, body weight gain, and mean percent livability (78.33%) in the treated groups than the other infected groups, however lower than that of the healthy control group (Srinivasu et al. 2020). The organic feed additive Calica+ improves growth performance and shows anticoccidial effects in broilers (Martel-Kennes et al. 2019).

A blend of carvacrol, cinnamaldehyde, and capsicum oleoresin stimulate cell-mediated immunity as it induced an increase in natural killer cells, macrophages, CD4, CD8 T cells, and cytokines like IFN- γ and IL-6 that stimulate the innate as well as the adaptive or humoral immune response (Naidoo et al. 2008). Considerable work has been done on anticoccidial drug development from indigenous plants (Abbas et al. 2012) and some other studies have been summarized in Table 1.

4.3.1. *Essential Oils*: Essential oils were used since the Egyptian Pyramids (Khater 2017) as fragrances, and favoring, natural remedies, insecticides, and repellents (Khater 2013, 2014; Khater et al. 2009, 2011,2018). Such oils are complex mixtures of volatile organic compounds produced as secondary metabolites in plants. Steam distillation of aromatic plants yields essential oils. Recently, there has been an emerging interest in using plant-based essential oils in controlling coccidiosis with promising results (Qureshi et al. 2017). Three main plant families possess antiparasitic properties as Asteraceae, Lamiaceae, and Apiaceae. The plant products and essential oils obtained from Allium cepa, Echinaceae purpure, and Origanum vulgare found to be effective against Eimeria species. The EOs of O. vulgare has been enormously studied for controlling *E. maxima, E. acervulina, E. tenella*, and mixed infection with Eimeria in poultry (Idris et al. 2017).

From previous applications, oil bends prepared according to the rules of aromatherapy providing a unique mixture with additive or synergistic effects (Khater et al. 2018; Khater and Geden 2018, 2019). The essential oil blends, mixtures of phytochemical compounds, help in reducing necrotic enteritis as they have selective antimicrobial effects, acting against *Clostridium perfringens* proliferation and helping control of coccidia infection (Guo et al. 2004). A blend of castor oil and cashew nut shell liquid oil improved weight gain and feed conversion ratio in broilers chickens challenging with *E. maxima*, *E. acervuline*, and *E. tenella* (Murakami et al. 2014).

Cinnamaldehyde has been used as a supplement in both in vitro and in vivo disease challenge trials against coccidiosis (Lee et al. 2011). An in vitro followed by an *in vivo* study has shown a higher stimulation of EtMIC2 (purified recombinant protein) antibody response in *E. tenella* and cinnamaldehyde group compared with only *E. tenella* group (Lillehoj et al. 2011). Supplementation of diets with cinnamaldehyde induced morphological modification of intestinal mucus cells and affected expression of metabolism-related intestinal genes, for instance, IL-1 β , IL-6, IL-15, and IFN- γ mRNA, were found to be increased thus reducing *E. acervulina* and *E. maxima*-induced bodyweight loss as well as *E. acervulina* oocyst shedding and increasing in anticoccidial immunity (Naidoo et al. 2008).

Essential oils are immune stimulate because of their anti-inflammatory, antioxidant, and cytoplasmic damage activities (Abbas et al. 2012) which reflected into the proliferation of immune cells, elevated expression of cytokines, and an increased antibody titer; enhancing innate and adaptive immunity, including both cell-mediated and humoral immunity; and an increase in natural killer cells, macrophages, CD4, and CD8 T cells and their cytokines like IFN- γ and IL-6 (Bozkurt et al. 2013).

Table I: Phytobiotics with anticoccidial effects

Plant Name	Family	Common Name	Eimeria Species	References
Rumex nervosus	Polygonaceae	Oseille Sango	Eimeria tenella	Qasem et al. (2020)
Camellia sinensis	Theaceae	Green Tea	Mixed	Zhang et al. (2020)
Azadirachta indica	Meliaceae	Neem	Mixed	Chukwuma et al. (2019)
Phyllanthus amarus	Phyllanthaceae	Hurricane weed	E. tenella	Brice et al. (2019)
Jatropha curcas	Euphorbiaceae	physic nut; pig nut; fig nut; purging nut	E. tenella	Brice et al. (2019)
Trachyspermum ammi	Apiaceae	Ajwain	Mixed	Abbas et al. (2019)
Bidenspilosa	Asteraceae	black-jack, beggar ticks	E. tenella	Yang et al. (2019)
Combretum micranthum	Combretaceae	Kinkeliba	E. tenella	Dakpogan et al. (2019)
Morinda lucida	Rubiaceae	Brimstone tree	E. tenella	Dakpogan et al. (2019)
Areca catechu	Arecaceae	Areca palm	E. tenella	Wang et al. (2018)
Beta vulgaris	Chenopodiaceae	Chukander, beet	Mixed	Abbas et al. (2017a)
Pinus radiata	Pinaceae	Monterey pine	Mixed	Abbas et al. (2017b)
Brucea javanica	Simaroubaceae	Kosam	E. tenella	Lan et al. (2016)
Cassia sieberiana	Fabaceae	Sindia	Mixed	Fall et al. (2016)
Combined Aqueous Extracts of Azadirachta indica and Khaya senegalensis	Meliaceae	Neem and Mahogany (Senegal mahogany)	Mixed	Gotep et al. (2016)
Plantago asiatica	Plantaginaceae	Plantain or fleaworts	E. tenella	Hong et al. (2016)
Azadirachta indica	Meliaceaae	Neem	Mixed	Hema et al. (2015)
Artemisia herba-alba	Asteraceae	Wormwood	E. tenella	Messaï et al. (2014)
Moringa oleifera	Moringaceae	Moringa	Mixed	Ola-Fadunsin et al. (2013
Aloe vera	Asphodelaceae	Aloe	E. maxima	Yim et al. (2011)
Carthamus tinctorius	Asteraceae	Sunflower	E. acervulina	Lee et al. (2009)

4.4. *Antioxidants*: Antioxidants are molecules that interact with free radicals and terminate their oxidative reaction and prevent cellular damage. Free radical oxidative species are produced during the host's cellular immune response to invasion by *Eimeria* species (Allen et al. 1997) playing an important role in defending against parasitic infections, however their high concentrations cold lead to tissue damage and cytotoxicity aiding the pathology of infection. As a result, a severe coccidial infection includes pathogenic oxidative stress and impaired ecological oxidative balance which manifested though weight gain, feed conversion ratio, oocyst production, and alterations in the caecum (Georgieva et al. 2006).

Lipid peroxidation is one of the best parameters used for indicating the level of reactive oxygen species (ROS)induced systemic biological damage (Popova and Popov 2002). Malondialdehyde (MDA), a lipid peroxidation endproduct, is isolated in urine, blood, and tissues and is used as a biomarker for radical-induced damage (Day 1996). Chickens possess both enzymatic and non-enzymatic antioxidant mechanisms of defense that prevent ROS formation or limit their toxic effects (Fridovich 1978). Superoxide dismutase (SOD) and catalase (CAT) are antioxidant enzymes involved in endogenous antioxidant defenses against ROS (Fridovich 1975).

The enzyme changes reflect an impaired antioxidant status of chickens during the course of coccidial infection and the occurrence of oxidative stress after infection; the antioxidant status of broiler chickens infected with *E. tenella* revealed increased blood plasma MDA and CAT and decreased SOD when compared to healthy chickens (Georgieva et al. 2006). Coccidiosis significantly reduced growth performance (P<0.05) and increased nitric oxide (NO) and MDA, however, did not change the hepatic activity of glutathione peroxidase (GPX) (Pourali et al. 2014).

4.4.1. *The benefit of antioxidants*: The antioxidant system includes enzymatic antioxidants as SOD, GPX, (CAT (B), and non-enzymatic antioxidants like vitamin E, vitamin A, Selenium, etc. The role of antioxidants in poultry production has been reviewed (Masood et al. 2013; Surai 2020). Toltrazuril, a highly effective anticoccidial, limits the degree of lipid peroxidation as a part of its mode of action. The anticoccidial effect of salinomycin was potentiated by the antioxidant butylated Hydroxy Toluene (BHT) (Seddiek et al. 2008) and butylated Hydroxy Anisole (BHA) (Ali et al. 2014b).

Antioxidant compounds ameliorate the degree of intestinal lipid peroxidation and reduce the severity of *E. tenella* infections accordingly (Allen et al. 1998). Curcumin from the rhizomes of *Curcuma longa* eliminates free radicals and protects cells from lipid peroxidation (Khan et al. 2012). Cinnamaldehyde enhances performance as it



protects the intestinal mucosa through increasing antioxidant enzyme levels; exerts anti-inflammatory and antimicrobial effects (Petrolli et al. 2012; Pirgozliev et al. 2018); stimulates the secretion of salivary enzymes and pancreatic amylase, helping in digestion (Petrolli et al. 2012). Feed supplements are used in the poultry industry to reduce the oxidative stress like Selenium, Zinc, Copper, Vitamin E, Manganese, and butylated hydroxytoluene (Georgieva et al. 2011a, 2011b; Bortoluzzi et al. 2020). Antioxidant compounds have a cellular protective action against oxidative stress and reduce the severity of infections via altering the degree of intestinal lipid peroxidation (Allen et al. 1998). Some more important antioxidants in poultry production have been summarized in Table 2.

Table 2: The anticoccidial potential of antioxidants

Antioxidants	Eimeria Species	Anticoccidial and other efficacy	References
Curcumin and a commercial microencapsulated phytogenic supplement containing thymol, cinnamaldehyde, and carvacrol in broiler chicken feed	Mixed	Increased the crypt/villus ratio, a marker of improved intestinal health and performance. These additives generate improved meat quality by increasing polyunsaturated fatty acids that are beneficial to health and by reducing lipid peroxidation, increasing the meat shelf life.	Galli et al. (2020)
Tulbaghia violacea (35 mg/kg), Vitis vinifera (75 mg/kg) and Artemisia afra (150 mg/kg)	E. tenella E. maxima E. avervulina	Feed conversion ratios similar to toltrazuril, and higher than the untreated control. <i>T. violacea</i> significantly decreased the oocyst production in the birds.	Naidoo et al. (2008)
Garlic powder (GP) and total sulfur amino acid (TSAA)	Mixed	Decrease fecal oocyt output	Pourali et al. (2014)
Grape seed proanthocyanidine extract (natural polyphenolic antioxidant)	E. tenella	Reduction in mortality and improved bird performance was observed	Wang et al. (2008)
Xanthohumol (XN), a prenylated flavonoid, obtained from the hops plant	E. acervulina E. maxima	Anticoccidial activity against different <i>Eimeria</i> species in chickens Reduction in lesion scores suppress parasite development within the host	Allen (2007)
Camellia sinensis	E. maxima	Rich in flavonoid, has anticoccidial effects due to their antioxidant properties	Jang et al. (2007)

4.5. *Combination of Feed Additives*: Improvement in feed efficiency and growth performance occurred when broilers were supplemented a combination of feed additives like organic acids and essential oils. Acids, in their undissociated form, can lower the internal pH and disturb the bacterial metabolism. On the other hand, essential oils have great hydrophobicity property which increases the bacterial membrane permeability facilitating the influx of organic acids into the cytoplasm (Oviedo-Rondón et al. 2010, Smyth et al. 2018). Hence, such combination may result in a synergic or additive beneficial effect because of modulation of the intestinal microbiota and acting as an antibiotic growth promoter alternative on growth performance, intestinal morphology, and gut microflora in broilers (Liu et al. 2017).

Recently, broilers feed on a supplement of a protected blend consisted of organic acids as fumaric, sorbic, malic, and citric acids plus essential oils like thymol, vanillin, and eugenol reflected in improved intestinal integrity; greater expression of mucin 2, claudin1, and occludin genes when compared to those of the challenged control group; and increased intestinal health, nutrient digestibility, and growth performance (Stefanello et al. 2020). A combination of probiotics (PrimaLac) along with mushroom (*Lentinus edodes*) showed a positive effect on health enhancement in broiler chicken (Willis et al. 2007).

Specific essential oil blends and probiotics used as feed additives have been shown to promote healthy digestive microbes resulting in improved poultry production (Oviedo-Rondón et al. 2010). Synbiotics and essential oils are potential alternatives to antibacterial and anticoccidial drugs in poultry production; synbiotics (*Bacillus subtilis, B. licheniformis, Saccharomyces cerevisiae*, beta-glucan, and mannanoligosaccharides) and essential oils (oregano, anise, and citrus peel) ameliorated the negative effect of necrotic enteritis and coccidiosis in broiler chickens by promoting better intestinal health (Abd El-Haleem et al. 2019). As vaccination represents a stress factor that increases coccidial infection (Ramadan et al. 2015), some researchers have reported enhanced protection levels of vaccines, against coccidiosis in broiler chicks, when used in combination with botanicals and probiotics (Ritzi et al. 2016). As a result, such combinations of feed additives could be used efficiently in AGP and anticoccidial free programs (Stefanello et al. 2020).

. . .



4.6. *Nanobiotics*: Nanoparticles are a recent trend (Govindarajan et al. 2016a, 2016b) and could be supplemented in a bird's diet (Fisinin et al. 2018) and we would call them here as "*nanobiotics*". Silver nanoparticles have many used (Murugan et al. 2015, Roni et al. 2015) were used as an additive in poultry feeds as an inorganic antibacterial agent used for many years for its capability of killing about 650 types of pathogens (Jeong et al. 2005). For broiler chickens, nanoparticles of selenium are a highly bioavailable and non-toxic alternative as it increased absorption and diffusion of materials into organs and tissues, and increased antioxidant capacity (Gangadoo et al. 2020).

Despite its usage for the prevention and treatment of coccidiosis, toltrazuril has poor aqueous solubility ($25 \,^{\circ}$ C, 0.41 µg/mL) and its dose escalation for systemic administration remains challenging. As a result, Zhang et al. (2018a) engineered a Tol mixed nanomicelle (TMNM) delivery system depends on sodium deoxycholate–Brij C20 polyethylene ether–triton x100 (NaDC–Brij58–Tx100) as surfactants, via a film hydration method, significant increases in the drug solubility and bioavailability. More studies about nanobiotics have been summarized in Table 3.

Nanoparticles	Eimeria Species	Efficacy	References
Encapsulated essential oils containing Unspecified thymol and carvavacrol		Dietary EEO counteracted coccidiosis-vaccine-induced depression in body weight gain and feed intake; decreased the concentrations of the volatile fatty acids; affected gut morphology in chickens; increased serum catalase activity; and altered gut physiology in broiler chickens.	Lee et al. (2020)
Encapsulated cinnamaldehyde and citral alone or in combination	Mixed	Reduced both incidence and severity of necrotic enteritis	Yang et al. (2020)
Phenylboronic acid-conjugated chitosan micelles		Anticoccidial efficacy and reduced intestinal damage	Zhang et al. (2018b)
Ginsenoside-based nanoparticles (ginsomes)	E. tenella	The adjuvant ginsomes can promote subunit vaccine to induce a strong immune response and protective effects.	Zhang et al. (2012)
Silver nanoparticles	E. tenella	Coccidiostat, 50% fewer oocysts in the fecal samples compared to the control group	Chauke and Siebrits (2012)
<i>Eimeria</i> recombinant profilin in <i>E. acervuline</i> conjunction with nanoparticle adjuvants, <i>E. tenella</i>		Immunization of chickens with the recombinant prof lin subunit vaccine in conjunction with adjuvants increases protective mucosal immunity against <i>E. acervuline</i> infection	
Recombinant protein vaccine Silver	Mixed	Good antibody response and has more efficiency to protect birds against the challenge of <i>Eimeria</i> oocysts	Dalloul and Lilleho (2006)

Conclusion: Poultry production plays an important role in curtailing malnutrition and poverty plus enhancing economic growth. However, coccidiosis is still a global challenge for profitable production due to drug resistance and residues; constraint comes from the consumer, and the ever-increasing need for the drug-free production of foods. Various strategies as vaccination, nutrition, and husbandry have been used to control avian coccidiosis in the postantibiotic era. Transgenic *Eimeria* parasite could fill the gap in the control of chicken coccidiosis as an efficient anticoccidial vaccine with improved protective efficacy using multiple vaccine antigens.

A common alternative to improve birds' intestinal health is to formulate diets with feed additives and their combinations shown better results with less toxic effects in poultry coccidiosis. Such compounds have immunomodulatory and therapeutic effects against coccidiosis. The promising results by alternatives discussed here deserve to be applied on a larger scale in AGPs and anticoccidial free poultry farms and to be formulated to overcome the synthetic drug resistance and residues. More efforts need to be done to evaluate the biological, chemical, and toxicology properties of additives providing bright opportunities for therapeutic or prophylactic anticoccidial agents and organic poultry production reflected on improving the health, wealth, and national economy.

ORCID

Hanem Fathy Khater	http://orcid.org/0000-0002-1591-2534
Hocine Ziam	https://orcid.org/0000-0002-2068-3051
Asghar Abbas	https://orcid.org/0000-0002-6409-3395
Rao Zahid Abbas	https://orcid.org/0000-0001-7344-6212
Muhammad Asif Raza	https://orcid.org/0000-0002-9001-0442
Eman Z Younis	https://orcid.org/0000-0003-0413-4084
Kashif Hussain	https://orcid.org/0000-0003-0713-5728
Ibrahim Taha Radwan	https://orcid.org/0000-0002-2499-9600



https://orcid.org/0000-0002-0211-2853

REFERENCES

Abdelfattah Selim

- Abbas R, Iqbal Z, Blake D, Khan MK and Saleemi M, 2011a. Anticoccidial drug resistance in fowl coccidia: the state of play revisited. World's Poultry Science Journal 67: 337-335.
- Abbas RZ, Munawar SH, Manzoor Z, Iqbal Z, Khan MN, Saleemi MK, Zia MA and Yousaf A, 2011b. Anticoccidial effects of acetic acid on performance and pathogenic parameters in broiler chickens challenged with *Eimeria tenella*. Pesquisa Veterinaria Brasilaria 31: 99-103.
- Abbas RZ, Colwell DD, Gilleard J, 2012. A blend of benzoic acid and essential oil compounds as an alternative to antibiotic growth promoters in broiler diets. Worlds Poultry Science Journal 68: 203-215
- Abbas RZ, Colwell D and Gilleard J, 2012. Botanicals: an alternative approach for the control of avian coccidiosis. World's Poultry Science Journal 68: 203-215.
- Abbas A, Iqbal Z, Abbas RZ, Khan MK, JA and Khan JA, 2015. In vitro anticoccidial potential of *Saccharum officinarum* extract against *Eimeria* oocysts. Latin American and Caribbean Bulletin of Medicinal and Aromatic Plants 14: 456-461.
- Abbas A, Iqbal Z, Abbas RZ, Khan MK, Khan JA, Mahmood MS, Saleemi MK, 2017a. In vivo anticoccidial effects of *Beta vulgaris* (sugar beet) in broiler chickens. Microbial Pathogenesis 111: 139-144.
- Abbas A, Iqbal Z, Abbas RZ Khan MK and Khan JA, 2017b. Immunomodulatory activity of *Pinus radaiata* against coccidiosis in broiler. Pakistan Veterinary Journal 37: 145-149.
- Abbas A, Abbas RZ, Khan MK, Raza MA, Mahmood MS, Saleemi MK, Hussain T, Khan JA and Sindhu ZUD, 2019. Anticoccidial effects of *Trachyspermum ammi* (Ajwain) in broiler chickens. Pakistan Veterinary Journal 39: 301-304.
- Abd El-Haleem MI, Abdelnaser AHT and Moustafa MA, 2019. Effect of synbiotics and essential oils in ameliorating the negative drawbacks of necrotic enteritis and coccidiosis in broiler chicks. Benha Veterinary Medical Journal 36: 187-198.
- Abdullahi AY, Yu XG, Fu YQ, Wang MW, Qi NS, Xia MH and Wu S, 2020. Effects of dietary supplement of organic acids induced protective immunity against coccidiosis. Iranian Journal of Applied Animal Science 10: 119-129.
- Abiodun JF, and Matthew AA, 2020. Transgenic *Eimeria* parasite: A potential control strategy of chicken coccidiosis. Acta Tropica. https://doi.org/10.1016/j.actatropica.2020.105417.
- Adhikari P, Kiess A, Adhikari R, Jha R, 2020. An approach to alternative strategies to control avian coccidiosis and necrotic enteritis. Journal of Applied Poultry Research. https://doi.org/10.1016/j.japr.2019.11.005
- Ahmad TA, Tawfik DM, Sheweita SA, Haroun M, El-Sayed LH. 2016. Development of immunization trials against Acinetobacter baumannii. Trials in Vaccinology 5: 53- 60.
- Akanbiand O. B and Taiwo VO, 2020. The effect of a Local isolate and Houghton strain of *Eimeria tenella* on clinical and growth parameters following challenge in chickens vaccinated with IMMUCOX[®] and LIVACOX[®]. Journal of Parasitic Diseases <u>https://doi.org/10.1007/s12639-020-01202-y</u>.
- Al-Gawad A, Mahdy O, El-Massry A and Al-Aziz M, 2012. Studies on coccidia of Egyptian balady breed chickens. Life Science Journal 9: 568-576.
- Ali AM, Seddiek SA and Khater HF, 2014a. Effect of butyrate, clopidol and their combination on the performance of broilers infected with *Eimeria maxima*. British Poultry Science 55: 474–482.
- Ali MA, Seddiek SH, Nada MO and Maarouf AA, 2014b. Potentiation the anticoccidial effect of salinomycin with butylated hydroxyl anisole (BHA) in broilers. Egyptian Journal of Applied Science 29: 444-462.
- Ali MA, Khater HF, Seddiek SH and Nada MO, 2015. Comparative efficacy of synbiotic and diclazuril on broilers experimentally infected with *Eimeria acervulina*. Assiut Veterinary Medical Journal 61: 24-33.
- Allen PC, Danforth HD and Augustine PC, 1998. Dietary modulation of avian coccidiosis. International Journal for Parasitology 28: 1131-1140.
- Allen PC, Lydon J and HD Danforth, 1997. Effects of components of Artemisia annua on coccidian infections in chickens. Poultry Science 76: 1156-1163.
- Allen PC, 2007. Anticoccidial effects of xanthohumol. Avian diseases, 51(1): 21-26.
- Alzahrani F, Al-Shaebi EM, Dkhil MA and Al-Quraishy S, 2016. In vivo anti-Eimeria and in vitro anthelmintic activity of Ziziphusspinachristi leaf extracts fares. Pakistan Journal of Zoology 48: 409-413.
- Awais MM, Akhtar M, Anwar MI and Khaliq K, 2018. Evaluation of *Saccharum officinarum* L. bagasse-derived polysaccharides as native immunomodulatory and anticoccidial agents in broilers. Veterinary Parasitology 249: 74-81.
- Belova, A, Smutka L, Rosochatecka E and Bazina A, 2012. AGRIS on-line Papers in Economics and Informatics, Czech University of Life Sciences Prague, Faculty of Economics and Management 4: 1-15.
- Blake DP and Tomley FM, 2014. Securing poultry production from the ever-present *Eimeria* challenge. Trends in Parasitology 30: 12-19.
- Blake DP, Billington KJ, Copestake SL, Oakes RD, Quail MA, Wan KL, Shirley MW and Smith AL, 2011. Genetic mapping identifies novel highly protective antigens for an apicomplexan parasite. PLoS Pathogens 7: e1001279.
- Blake DP, Pastor-Fernández I, Nolan MJ and Tomley FM, 2017. Recombinant anticoccidial vaccines-a cup half full? Infectious and Genetic Evolution 55: 358-365.
- Bortoluzzi C, Vieira BS and Applegate TJ, 2020. Influence of dietary zinc, copper, and manganese on the intestinal health of broilers under *Eimeria* challenge. Frontiers in Veterinary Science 7: 13.
- Bozkurt M, Giannenas I, Küçükyilmaz K, Christaki E, Florou-Paneri P, 2013. An update on approaches to controlling coccidia in poultry using botanical extracts. British Poultry Science 54: 713-727.

Review Article



- Brice DH, Houndonougbo VP, Pomalegni C, Ahounou JE and Chrysostome C, 2019. Evaluation of the effect of *Phyllanthus amarus*, Jatropha curcas and *Piliostigma thonningii* on experimental chicken coccidiosis. Journal of Animal and Plant Sciences 42: 7269-727.
- Chapman HD and Jeffers TK, 2014. Vaccination of chickens against coccidiosis ameliorates drug resistance in commercial poultry production. International Journal for Parasitology: Drugs and Drug Resistance 4: 214-217
- Chaudhari AA, Lee Y, and Lillehoj HS, 2020. Beneficial effects of dietary supplementation of Bacillus strains on growth performance and gut health in chickens with mixed coccidiosis infection. Veterinary Parasitology 277: 109009.
- Chauke N and Siebrits FK, 2012. Evaluation of silver nanoparticles as a possible coccidiostat in broiler production. South African Journal of Animal Science 42: 493-497.
- Chaveerach P, Lipman LJA and van Knapen F, 2004. Antagonistic activities of several bacteria on in vitro growth of 10 strains of campylobacter jejuni/coli. International Journal of Food Microbiology 90: 43-50
- Chukwuma PE, Chukwunonso FO, Idika KI, Wilfred SE, John II and Chukwunyere ON, 2019. Toxicity and anti-coccidial efficacy of *Azadirachta indica* aqueous leaf extract in boiler chickens experimentally infected with mixed *Eimeria tenella* and *Eimeria maxima* sporulated oocysts. Journal of Veterinary and Applied Sciences 9: 50-59.
- Clark JD, Billington K, Bumstead JM, Oakes RD, Soon PE, Sopp P, Tomley FM and Blake DP, 2008. A toolbox facilitating stable transfection of *Eimeria* species. Molecular and Biochemical Parasitology 162: 77-86.
- Clark JD, Oakes RD, Redhead K, Crouch CF, Francis MJ, Tomley FM, Blake DP, 2012. *Eimeria* species parasites as novel vaccine delivery vectors: anti-*Campylobacter jejuni* protective immunity induced by *Eimeria tenella*-delivered CjaA. Vaccine 30: 2683-2688.
- Dalloul RA and Lillehoj HS, 2005. Recent advances in immunomodulation and vaccination strategies against coccidiosis, Avian Diseases 49: 1-8.
- Dalloul R, Lillehoj H, 2006 Poultry coccidiosis: recent advancements in control measures and vaccine development. Expert Review of Vaccines 5: 143-163
- Dalloul RA, Lillehoj HS, Shellem TA and Doerr JA, 2003. Intestinal immunomodulation by vitamin A deficiency and *Lactobacillus*based probiotic in *Eimeria acervulina*-infected broiler chickens. Avian Diseases 47: 1313–1320.
- Day P, 1996. Is necroinflammation a prerequisite for fibrosis? Hepato-Gastroenterology 43: 104-120.
- Dakpogan HB, Ossè RA, Attindehou S, Dossa LH, Houndonougbo F, Gbangboche AB, Mensah AG, Salifou S, 2019. Investigation of the effect of three medicinal plants on chicken *Eimeria tenella* coccidiosis. International Journal of Bioscience 15: 15-22.
- De Gussem M. 2011. Coccidiosis in poultry: review on diagnosis, control, prevention and interaction with overall gut health. 16th European Symposium on Poultry Nutrition.
- Du AS and Hu, 2004. Effects of herbal complex against *Eimeria tenella* infection in chickens. Journal of Veterinary Medicine 51: 194-197.
- Duan C, Hu D, Tang X, Suo J, Wang S, Zhang S, Tao G, Li C, Wang C, Gu X and Tang X, 2019. Stable transfection of *Eimeria* necatrixthrough nucleofection of second generation merozoites. Molecular and Biochemical Parasitology 228: 1-5.
- El-Ashram SA, Aboelhadid, SM, Gadelhaq, SM, Arafa, WM, Abdel-Razik, ARH, Abohamra S and Abdelaziz KT, 2019. Oral inoculation of ultraviolet-irradiated *Eimeria* species oocysts protects chickens against coccidiosis. Parasitology Research 118: 3173-3183.
- Fall AD, Gbati OB, Diatta W, Lapo RA, Diatta-Badji K, Dieng M, Ibra S, Dieng SIM, Bassene E and Pangui LJ, 2016. Anticoccidian activity of ethanol roots extract of *Cassia sieberiana* DC in chickens. European Journal of Medicinal Plants 11: 1-7.
- Fanatico A, 2006. Parasite Management for Natural and Organic Poultry Coccidiosis National Center for Appropriate Technology (NCAT) 2006S. FAVA-OIE Joint Symposium on Emerging Diseases.
- Fatoba AJ and Adeleke MA, 2020. Transgenic *Eimeria* parasite: A potential control strategy of chicken coccidiosis. Acta Tropica 205: 105417.
- Fisinin VI, Miroshnikov SA, Sizova EA, Ushakov AS, and Miroshnikova EP, 2018. Metal particles as trace-element sources: current state and future prospects. World's Poultry Science Journal 74: 523-540.
- Fitz-Coy SH, 2005. Efficacy of Coccivac against field isolates of chicken *Eimeria*. In: Proceedings of the IXth International Coccidiosis Conference, Foz do Iguassu, Brazil.
- Food and Agriculture Organization (FAO), 2014. Livestock poultry production, 2014, http://faostat.fao.org/.
- Fortuoso BF, Dos Reis JH, Gebert RR, Barreta M, Griss LG, Casagrande RA and Stefani LM, 2019. Glycerol monolaurate in the diet of broiler chickens replacing conventional antimicrobials: Impact on health, performance and meat quality. Microbial pathogenesis 129: 161-167.
- Fridovich I, 1975. Superoxide dismutases. Annual Review of Biochemistry 44: 147–159
- Fridovich I, 1978. The biology of oxygen radicals. Science 201: 875–879.
- Gall, GM, Gerbet RR, Griss LG, Fortuoso BF, Petrolli TG, Boiago MM, Souza CF, Baldissera MD, Mesadri J, Wagner R, da Rosa G, Mendes RE, Gris A and Da Silva AS, 2020. Combination of herbal components (curcumin, carvacrol, thymol, cinnamaldehyde) in broiler chicken feed: Impacts on response parameters, performance, fatty acid profiles, meat quality and control of coccidia and bacteria. Microbial Pathogenesis 139: 103916.
- Gangadoo S, Dinev I, Willson NL, Moore RJ, Chapman J and Stanley D, 2020. Nanoparticles of selenium as high bioavailable and non-toxic supplement alternatives for broiler chickens. Environmental Science and Pollution Research <u>https://doi.org/10.1007/s11356-020-07962-7</u>.
- Georgiev NV, Koinarski V and Gadjeva V, 2006. Antioxidant status during the course of *Eimeria tenella* infection in broiler chickens. The Veterinary Journal 172: 488-492.

Agrobiological Records ISSN: 2708-7182 (Print); ISSN: 2708-7190 (Online) **Open Access Journal**



- Georgieva NV, Gabrashanska M, Koinarski V and Yaneva Z, 2011a. Zinc supplementation against Eimeria acervulina-induced oxidative damage. Veterinary Medicine International 2011: Article ID 647124. https://doi.org/10.4061/2011/6471244
- Georgieva NV, Gabrashanska M, Koinarski V and Ermidou-Pollet S, 2011b. Antioxidant status in Eimeria acervulina infected chickens after dietary selenium treatment. Trace Elements and Electrolytes 28: 42-48.
- Gotep JG, Tanko JT, Forcados GE, Muraina IA, Ozele N, Dogonyaro BB, Oladipo OO, Makoshi MS, Akanbi OB, Kinjir H, Samuel ALTE, Onyiche TE, Ochigbo GO, Aladelokun OB, Ozoani HA, Viyoff VZ, Dapuliga CC, Atiku AA, Okewole PA, Shamaki D, Ahmed MS and Nduaka Cl, 2016. Therapeutic and safety evaluation of combined aqueous extracts of Azadirachta indica and Khaya senegalensis in chickens experimentally infected with Eimeria oocysts. Journal of Parasitology Research 2016: Article ID 4692424.
- Govindarajan M, Khater HF, Panneerselvam C and Benelli G, 2016a. One-pot fabrication of silver nanocrystals using Nicandra physalodes: A novel route for mosquito vector control with moderate toxicity on non-target water bugs. Research in Veterinary Science 107: 95–101.
- Govindarajan M, Rajeswary M, Muthukumaran U, Hoti SL, Khater HF and Benelli G, 2016b Single-step biosynthesis and characterization of silver nanoparticles using Zornia diphylla leaves: A potent eco-friendly tool against malaria and arbovirus vectors. Journal of Photochemistry & Photobiology, B: Biology 161: 482-489.
- Grant AQ, Gay CG and Lillehoj HS, 2018. Bacillus spp. as direct-fed microbial antibiotic alternatives to enhance growth, immunity, and gut health in poultry. Avian Pathology 47: 339-351.
- Guo FC, Williams BA, Kwakkel RP, Li HS, Li XP, Luo JY, et al, 2004. Effects of mushroom and herb polysaccharides, as alternatives for an antibiotic, on the cecal microbial ecosystem in broiler chickens. Poultry Science 83: 175-182.
- Guo FC, Kwakkel RP, Williams CB, Suo X, Li WK and Verstegen MW, 2005. Coccidiosis immunization: effects of mushroom and herb polysaccharides on immune responses of chickens infected with Eimeria tenella. Avian Diseases 49: 70-73.
- Hema S, Thangave IA, Bala K, Senthil K, Duraisamy S and Sureshkumar SM, 2015. In vivo anticoccidial effects of Azadirachta indica and Carica papaya L. with salinomycin drug as a dietary feed supplement in broiler chicks. Pakistan Journal of Pharmaceutical Sciences 28: 1409-1415.
- Hoan TD, Thao DT, Gadahi JA, Song X, Xu L, Yan R and Li X, 2014. Analysis of humoral immune response and cytokines in chickens vaccinated with Eimeria brunette apical membrane antigen-1 (EbAMA1) DNA vaccine. Experiential Parasitology 144: 65-72.
- Hong S, Oh G W, Kang WG and Kim O, 2016. Anticoccidial effects of the Plantago asiatica extract on experimental Eimeria tenella infection. Laboratory Animal Research 32: 65-69.
- Idris M, Abbas R, Sasood M, Rehman T, Farooq U, Babar W, Hussain R, Raza A and Riaz U, 2017. The potential of antioxidant rich essential oils against avian coccidiosis. World's Poultry Science Journal 73: 89-104.
- Jang SI, Lillehoj HS, Lee SH, Lee KW, Park MS, Bauchan GR, Lillehoj EP, Betrand F, Dupuis L and Deville S, 2011. Montanide™ ISA 71 VG adjuvant enhances antibody and cell-mediated immune response to profilin subunit antigen vaccination and promotes protection against Eimeria acervulina and Eimeria tenella. Experimental Parasitology 127:173-183
- Jang IJ, Jun M, Lillehog HS, Dalloul RA, Kong IK, Kim S and Min W, 2007. Anticoccidial effect of green tea-based diets against Eimeria maxima. Veterinary Parasitology 144: 172-175.
- Jeong SH, Yeo SY and Yi SC, 2005. The effect of filler particle size of antibacterial properties of compounded polymer/silver fi bers. Journal of Materials Science 40: 5407-5411.
- Kadykalo S, Roberts T, Thompson M, Wilson JLang M, Espeisse O, 2017. The value of anticoccidials for sustainable global poultry production. International Journal of Antimicrobial Agents 51: 304-310.
- Khan MQ, Irshad H, Anjum R, Jahangir M and Nasir U, 2006. Eimeriosis in poultry of Rawalpindi/Islamabad area. Pakistan Veterinary Journal 26: 85-87.
- Khan RU, Naz S, Javdani M, Nikousefat Z, Selvaggi M, Tufarelli V and Laudadio V, 2012. The use of Turmeric (*Curcuma longa*) in poultry feed. Worlds Poultry Science Journal 68: 97-103.
- Khan SH and Iqbal J, 2016. Recent advances in the role of organic acids in poultry nutrition. Journal of Applied Animal Research 44: 359-369.
- Khater HF, 1993. Some Studies on Enteric Helminths Parasites of Poultry. Master Thesis. Zagazig University, Benha Branch, Egypt. Khater HF, 2012. Prospects of botanical biopesticides in insect pest management. Pharmacologia 3: 641-656.
- Khater HF, 2013. Bioactivity of Essential Oils as Green Biopesticides: Recent Global Scenario. In: Recent Progress in Medicinal Plants. Vol. 37; Essentials Oils II, IN Govil & Sanjib Bhattacharya (Eds), Studium Press LLC, USA, pp. 153-220.
- Khater HF, 2014. Bioactivities of some essential oils against the camel nasal botfly, Cephalopina titillator. Parasitology Research 113: 593-605.
- Khater HF, 2017. Introductory chapter: Back to the future-solutions for parasitic problems as old as the pyramids. InTech: Rijeka, Croatia. pp: 4–19.
- Khater HF and Ramadan, MY, 2007. The acaricidal effect of peracetic acid against Boophilus annulatus and Argaspersicus. Acta Scientiae Veterinariae 35: 29- 40.

Khater HF and Geden CJ, 2018. Potential of essential oils to prevent fly strike by Lucilia sericata, and effects of oils on longevity of adult flies. Journal of Vector Ecology 43: 261-270

- Khater HF and Geden CJ, 2019. Efficacy and repellency of some essential oils and their blends against larval and adult house flies, Musca domestica L. (Diptera: Muscidae). Journal of Vector Ecology 44: 256-263.
- Khater HF, Ramadan MY, and El- Madawy RS, 2009. The lousicidal, ovicidal, and repellent efficacy of some essential oils against lice and flies infesting water buffaloes in Egypt. Veterinary Parasitology 164: 257-266.



- Khater HF, Hanafy AM, Abdel- Mageed AD, Ramadan MY and El-Madawy RS, 2011. Control of the myiasis-producing fly, *Lucilia sericata*, with Egyptian essential oils. International Journal of Dermatology 50:187–194.
- Khater HF, Seddiek SA, El-Shorbagy MM and Ali MM, 2013. The acaricidal efficacy of peracetic acid and deltamethrin against the fowl tick, *Argas persicus*, infesting laying hens. Parasitology Research 112: 259-269.
- Khater HF, El-Shorbagy MM and Seddiek SA, 2014. Lousicidal efficacy of camphor oil, d-phenothrin, and deltamethrin against the slender pigeon louse, *Columbicola columbae*. International Journal of Veterinary Science and Medicine 2: 7-13.
- Khater HF, Ali AM., Abouelella GA., Marawan MA, Govindarajan M, Murugan K, Abbas RZ, Vaz NP, Benelli G, 2018. Toxicity and growth inhibition potential of vetiver, cinnamon, and lavender essential oils and their blends against larvae of the sheep blowfly, *Lucilia sericata*. International Journal of Dermatology 57 (4): 449–457.
- Kiran K, Saleem F, Awan S, Ahmad S and Ahmad S, 2018. Anti-inflammatory and anticancer activity of *Pteris cretica* whole plant extracts. Pakistan Veterinary Journal 38: 225-230.

Kothari D,Lee WD, Niu K and Kim SK, 2019. The Genus Allium as Poultry Feed Additive: A Review." Animals 9: 1032.

- Kubkomawa HI, Nafarnda DW, Adamu SM, Tizhe MA, Daniel TK, Shua NJ and Okoli IC, 2013. Ethno-veterinary health management practices amongst livestock producers in Africa–A review. World Journal of Agricultural Sciences I: 252-257.
- Kundu K, Garg R, Kumar S, Mandal M, Tomley FM, Blake DP and Banerjee PS, 2017. Humoral and cytokine response elicited during immunisation with recombinant Immune Mapped protein-1 (EtIMP-1) and oocysts of *Eimeria tenella*. Veterinary Parasitology 244: 44-53.
- Lal K, Bromley E, Oakes R, Prieto JH, Sanderson SJ, Kurian D, Hunt L, Yates JR, Wastling JM, Sinden RE and Tomley FM, 2009. Proteomic comparison of four *Eimeria tenella* life cycle stages: unsporulated oocyst, sporulated oocyst, sporozoite and second generation merozoite. Proteomics 9: 4566-4576.
- Lan L, Zuo B, Ding H, Huang Y, Chen X and Du A, 2016. Anticoccidial evaluation of a traditional Chinese medicine *Brucea javanica* in broilers. Poultry Science 95: 911-818.
- Lee JW, Kim DH, Kim YB, Jeong SB, Oh ST, Cho SY and Lee KW, 2020. Dietary encapsulated essential oils improve production performance of coccidiosis-vaccine-challenged broiler chickens. Animals 10: 481.
- Lee KW, Lillehoj HS, Jang SI and Lee SH, 2014. Effects of salinomycin and *Bacillus subtilis* on growth performance and immune responses in broiler chickens. Research in Veterinary Science 97: 304-308.
- Lee SH, Lillehoj HS, Jang SI., Lee KW, Park MS, Bravo D, Lillehoj EP, 2011. Cinnamaldehyde enhances in vitro parameters of immunity and reduces in vivo infection against avian coccidiosis. British Journal of Nutrition 106(6): 862-869.
- Lee KW, Lee SH, Lillehoj HS, Li GX, Jang SI, Babu US and Rehberger TG, 2010. Effects of direct-fed microbials on growth performance, gut morphometry, and immune characteristics in broiler chickens. Poultry Science 89: 203-216.
- Lee SH, Lillehoj HS and Hong Y, 2009. Protective effects of dietary sunflower (*Carthamus tinctorius*) on experimental coccidiosis. The Journal of Poultry Science 46:155-62.
- Lee SH, Lillehoj HS, Dalloul RA, Park DW, Hong YH and Lin JJ, 2007. Influence of Pediococcus-based probiotic on coccidiosis in broiler chickens. Poultry Science 86: 63-69.
- Li WC, Zhang XK, Du L, Pan L, Gong PT, Li JH, Yang J, Li H and Zhang XC, 2013. *Eimeria maxima*: efficacy of recombinant *Mycobacterium bovis* BCG expressing apical membrane antigen1 against homologous infection. Parasitology Research 112: 3825-3833.
- Li J, Wang F, Ma C, Huang Y, Wang D and Ma D, 2018. Recombinant *lactococcus lactis* expressing *Eimeria tenella*AMA1 protein and its immunological effects against homologous challenge. Experimental Parasitology 191: 1-8.
- Lillehoj HS, Kim DK., Bravo DM, Lee SH, 2011. Effects of dietary plant-derived phytonutrients on the genome-wide profiles and coccidiosis resistance in the broiler chickens. In BMC proceedings 5 (4): 34s.
- Lin RQ, Lillehoj HS, Lee SK, Oh S, Panebra A and Lillehoj EP, 2017. Vaccination with *Eimeria tenella* elongation factor-1a recombinant protein induces protective immunity against *E. tenella* and *E. maxima* infections. Veterinary Parasitology 243: 79-84.
- Liu X, Shi T, Ren H, Su H, Yan W, Suo X, 2008. Restriction enzyme-mediated transfection improved transfection efficiency in vitro in Apicomplexan parasite *Eimeria tenella*. Molecular and Biochemical Parasitology 161: 72-75.
- Liu Y, Yang X, Xin H, Chen S, Yang C, Duan Y and Yang X, 2017. Effects of a protected inclusion of organic acids and essential oils as antibiotic growth promoter alternative on growth performance, intestinal morphology and gut microflora in broilers. Animal Science Journal 88: 1414–24.
- Liu T, Huang J, Ehsan M, Wang S, Fei H, Zhou Z, Song X, Yan R, Xu L and Li X, 2018. Protective immunity against *Eimeria maxima* induced by vaccines of Em14-3-3antigen. Veterinary Parasitology 253: 79-86.
- Martel-Kennes Y, Decaux C and Julien C, 2019. PSVI-17 The organic feed additive Calica+ improves growth performance and shows anticoccidial effects in broilers. Journal of Animal Science 97: 201-201.
- Marugan-Hernandez V, Cockle C, Macdonald S, Pegg E, Crouch C, Blake DP and Tomley FM, 2016. Viral proteins expressed in the protozoan parasite *Eimeria tenella* are detected by the chicken immune system. Parasites & Vectors 9: 463.
- Masood S, Abbas RZ, Iqbal Z, Mansoor MK, Sindhu ZUD, Zia MA and Khan JA, 2013. Role of natural antioxidants for the control of coccidiosis in poultry. Pakistan Veterinary Journal 33: 401-407.
- McKnight LL, Peppler W, Wright DC, Page G and Han Y, 2019. A blend of fatty acids, organic acids, and phytochemicals induced changes in intestinal morphology and inflammatory gene expression in coccidiosis-vaccinated broiler chickens. Poultry Science 98: 4901-4908.
- Messaï A, Bensegueni A, Abdeldjelil MC, Agabou A and Redouane-Salah S, 2014. Effects of white wormwood (Artemisia herbaalba asso), during an experimental coccidiosis in broilers. Annals of Biological Research 5: 11-16.

AGROBIOLOGICAL RECORDS ISSN: 2708-7182 (Print); ISSN: 2708-7190 (Online) Open Access Journal



- on public health: A review. International Journal of Food Properties 20: 1433-1446. Murakami A, Eyng C, Torrent J, 2014. Effects of functional oils on coccidiosis and apparent metabolizable energy in broiler
- chickens. Asian-Australasian journal of animal sciences, 27(7): 981-989. Murugan K. Privanka V. Dinesh D. Madhiyazharan P. Panpeerselvam C. Subramaniam I. Suresh I.I. Chandramohan B. Bo
- Murugan K, Priyanka V, Dinesh D, Madhiyazhagan P, Panneerselvam C, Subramaniam J, Suresh U, Chandramohan B, Roni M, Nicoletti M, Alarfaj AA, Higuchi A, Munusamy MA, Khater HF, Messing RH, Benelli G. (2015) Predation by Asian bullfrog tadpoles, *Hoplobatrachus tigerinus*, against the dengue vector, *Aedes aegypti*, in an aquatic environment treated with mosquitocidal nanoparticles. Parasitology Research 114 (10): 3601-310.
- Naidoo V, McGaw LJ, Bisschop SPR, Duncan N and Eloff JN, 2008. The value of plant extracts with antioxidant activity in attenuating coccidiosis in broiler chickens. Veterinary Parasitology 153: 214-219.
- Ola-Fadunsin SD and Ademola IO, 2013. Direct effects of *Moringa oleifera* Lam (Moringaceae) acetone leaf extract on broiler chickens naturally infected with *Eimeria* species. Tropical Animal Health and Production 45: 1423-1428.
- Oviedo-Rondón EO, Hume ME, Barbosa NA, Sakomura NK, Weber G and Wilson JW, 2010. Ileal and cecal microbial populations in broilers given specific essential oil blends and probiotics in two consecutive grow-outs. Avian Research 3: 157–169.

Oviedo-Rondón EO, 2019. Holistic view of intestinal health in poultry. Animal Feed Sciences Technology 250: 1-8.

- Pawestri W, Nuraini DM and Andityas M, 2020. The estimation of economic losses due to coccidiosis in broiler chickens in Central Java, Indonesia. Second International Conference on Food and Agriculture 2019 IOP Conference Series: Earth and Environmental Science 411: 012030 IOP.
- Peek HW and Landman WJM, 2005. Vaccination increases sensitivity of coccidiosis to anticoccidials. World Poultry 21: 34-35.
- Peek HW and Landman WJM, 2011. Coccidiosis in poultry: anticoccidial products, vaccines and other prevention strategies. Veterinary Quarterly 31: 43-161.
- Petrolli TG, Albino LFT, Rostagno HS, Gomes PC, Tavernari FD and Balbino EM, 2012. Herbal extracts in diets for broilers. Revista Brasileira de Zootecnia 41: 1683-1690.
- Pinard-van der Laan MH, Lillehoj HS and Zhu JJ, 2003. Genetic Resistance and Transmission of Avian Parasites. In: Poultry Genetics, Breeding, and Biotechnology, Eds Muir WM, Aggrey SE. CABI, UK, pp: 329-356.
- Pirgozliev V, Mansbridge SC, Rose SP, Lillehoj HS and Bravo D, 2018. Immune modulation, growth performance, and nutrient retention in broiler chickens fed a blend of phytogenic feed additives. Poultry Sciences 98: 3443-3449.
- Pop LM, Varga E, Coroian M, Nedişan ME, Mircean V, Dumitrache MO and GyörkeA, 2019. Efficacy of a commercial herbal formula in chicken experimental coccidiosis. Parasites & Vectors 12: 343.
- Popova MP and Popov CS, 2002. Damage to subcellular structures evoked by lipid peroxidation. Zeitschriftfür Naturforschung C: A Journal of BioScience 57: 361-365.
- Pourali M, Kermanshahi H, Golian A, Razmi G and Soukhtanloo M, 2014. Antioxidant and anticoccidial effects of garlic powder and sulfur amino acids on *Eimeria*-infected and uninfected broiler chickens. Iranian Journal of Veterinary Research 15: 227-232.
- Putri DD, Handharyani E, Soejoedono RD, Setiyono A and Mayasari NI, 2018. Genotype characterization of Newcastle disease virus isolated from commercial chicken flocks in West Java, Indonesia. Pakistan Veterinary Journal 38: 184-188.
- Qasem MA, Dkhil MA, Al-Shaebi EM, Murshed M, Mares M and Al-Quraishy S, 2020. Rumex nervosus leaf extracts enhance the regulation of goblet cells and the inflammatory response during infection of chickens with Eimeria tenella. Journal of King Saud University-Science. https://doi.org/10.1016/j.jksus.2020.01.024
- Qin M, Liu, XY, Tang XM, Suo JX, Tao GR and Suo X, 2014. Transfection of *Eimeria mitis* with yellow fluorescent protein as reporter and the endogenous development of the transgenic parasite. PLoS One 9: e114188.
- Qureshi AS, Rehan S and Enbergs H, 2017. *Nigella sativa* seed extract affects granulocyte phagocytosis and lymphocytes proliferation in goats. Pakistan Veterinary Journal 37: 411-414.
- Rahman S and Mohsin M, 2019. The under reported issue of antibiotic-resistance in food producing animals. Pakistan Veterinary Journal 39: 323-328.
- Ramadan MY, Khater HF, Seddiek SA and Abd El-Aty MA, 2015 Protozoal incidence in balady chicken flocks after viral vaccinations. Benha Veterinary Medical Journal 29: 105-111.
- Ritzi MM, Abdelrahman W, Van-Heerden K, Mohnl M, Barrett NW and Dalloul RA, 2016. Combination of probiotics and coccidiosis vaccine enhances protection against an *Eimeria* challenge. BMC Veterinary Research 47: Article number: 111.
- Roni M, Murugan K, Panneerselvam C, ubramaniam J, Nicoletti M, Madhiyazhagan P, Dinesh D, Suresh U, Khater HF, Wei H, Canale, A., Alarfaj AA, Munusamy MA, Higuchi A, and Benelli G, 2015. Characterization and biotoxicity of Hypnea musciformis-synthesized silver nanoparticles as potential eco-friendly control tool against Aedes aegypti and Plutella xylostella. Ecotoxicology and Environmental Safety 121: 31–38.
- Sakata T, 1987. Stimulatory effect of short-chain fatty acids on epithelial cell proliferation in the rat intestine: a possible explanation for trophic effects of fermentable fibre, gut microbes and luminal trophic factors. British Journal of Nutrition 58: 95–103. Sangster NC, 2001. Managing parasiticide resistance. Veterinary Parasitology 98: 89-109.
- Seddiek SA, Mobarak MG, Ali MMA, Metwaly AM, 2008. Potentiation of salinomycin anticoccidial effect with butylated hydroxy toluene (BHT) in broilers. Fifth Scientific Conference. Suez Canal Veterinary Medical Journal 13: 241-258.
- Seddiek SA, Àli MM, Khater HF and El-Shorbagy MM, 2011. Anthelmintic activity of the white wormwood, Artemisia herba-alba against Heterakis gallinarum infecting turkey poults. Journal of Medicinal Plants Research 5: 3946-3957.
- Seddiek SA, Khater HF, El-Shorbagy MM and Ali MMA 2013. The acaricidal efficacy of aqueous neem extract and ivermectin against Sarcoptesscabiei var. cuniculi in experimentally infested rabbits. Parasitology Research 112: 2319–2330.



- Seddiek SA, El-Shorbagy MM, Khater HF and Ali AM, 2014. The antitrichomonal efficacy of garlic and metronidazole against *Trichomonas gallinae* infecting domestic pigeons. Parasitology Research 113: 1319-13296.
- Shivaramaiah S, Pumford N R, Morgan MJ, Wolfenden RE, Wolfenden AD, Torres-Rodriguez A and Téllez G, 2011. Evaluation of Bacillus species as potential candidates for direct-fed microbials in commercial poultry. Poultry Science 90: 1574-1580.
- Smyth C, Brunton NP, Fogarty C and Bolton DJ, 2018. The effect of organic acid, trisodium phosphate and essential oil component immersion treatments on the microbiology of Cod (*Gadus morhua*) during chilled storage. Foods 7: 200.
- Srinivasu B, Preetam VC, Gurram S and Reddy AR, 2020. Comparative evaluation of herbal coccidiostat with chemotherapeutic coccidiostats on performance of broilers to control coccidiosis. Tropical Animal Health and Production. doi.org/10.1007/s11250-020-02220-x
- Stefanello C, Rosa DP, Dalmoro YK, Segatto AL, Vieira MS, Moraes ML and Santin E, 2020. Protected blend of organic acids and essential oils improves growth performance, nutrient digestibility, and intestinal health of broiler chickens undergoing an intestinal challenge. Frontiers in Veterinary Science 6: 491. doi: 10.3389/fvets.2019.00491
- Suarez CE and McElwain TF, 2010. Transfection systems for *Babesia bovis*: a review of methods for the transient and stable expression of exogenous genes. Veterinary Parasitology 167: 205-215.
- Suarez CE, Bishop RP, Alzan HF, Poole WA and Cooke BM, 2017. Advances in the application of genetic manipulation methods to apicomplexan parasites. International Journal of Parasitology 47: 701-710.
- Sumi CD, Yang BW, Yeo IC and Hahm YT, 2015. Antimicrobial peptides of the genus Bacillus: a new era for antibiotics. Canadian Journal of Microbiology 61: 93-103.
- Sundar SB, Harikrishnan TJ, Latha BR, Sarath G and Kumar CTS, 2017. Anticoccidial drug resistance in chicken coccidiosis and promising solutions: A review. Journal of Entomological and Zoological Studies 5: 1526-1529.
- Surai PF, 2020. Antioxidants in poultry nutrition and reproduction: An update. Antioxidants 9: 105.
- Svihus B, 2014. Function of the digestive system. Journal of Applied Poultry Research 23: 306-314.
- Tang X, Liu X, Yin G, Suo J, Tao G, Zhang S and Suo X, 2018. A novel vaccine delivery model of the apicomplexan *Eimeria tenella* expressing *Eimeria maxima* antigen protects chickens against infection of the two parasites. Frontiers in Immunology 8: 1982.
- Tang X, Wang C, Liang L, Hu D, Zhang S, Duan C, Suo J, Liu X, Suo X and Cui S, 2019. Co-immunization with two recombinant Eimeria tenella lines expressing immunoprotective antigens of E. maxima elicits enhanced protection against E. maxima infection. Parasites & Vectors 12: 347.
- Tang X, Yin G, Qin M, Tao G, Suo J, Liu X and Suo X, 2016. Transgenic *Eimeria tenella* as a vaccine vehicle: expressing TgSAG1 elicits protective immunity against *Toxoplasma gondii* infections in chickens and mice. Scientific Reports 6: 293-279.
- Wang ML, Suo X, Gu JH, Zhang WW, Fang Q and Wang X, 2008. Influence of grape seed *Proantho cyanidin* extract in broiler chickens: effect on chicken coccidiosis and antioxidant status. Poultry Science 87: 2273-2280.
- Williams RB, 2002. Fifty years of anticoccidial vaccines for poultry (1952–2002). Avian Diseases 46: 775-802.
- Willis WL, Isikhuemhen OS and Ibrahim SA, 2007. Performance assessment of broiler chickens given mushroom extract alone or in combination with probiotics. Poultry Science 86: 1856-1860.
- Yang C, Kennes Y M, Lepp D, Yin X, Wang Q, Yu H and Diarra MS, 2020. Effects of encapsulated cinnamaldehyde and citral on the performance and cecal microbiota of broilers vaccinated or not vaccinated against coccidiosis. Poultry Science 99: 936-948.
- Yang WC, Yang CY, Liang YC, Yang CW, Li WQ, Chung CY, Yang MT, Kuo TF, Lin CF, Liang CL and Chang CLT, 2019. Anticoccidial properties and mechanisms of an edible herb, *Bidenspilosa*, and its active compounds for coccidiosis. Scientific Reports 9: 2896.
- Yang X, Li M, Liu, J, Ji, Y, Li, X, Xu, L, Yan, R and Song X, 2017. Identification of immune protective genes of *Eimeria maxima* through cDNA expression library screening. Parasites & Vectors 10: 85.
- Yim D, Kang SS, Kim DW, Kim SH, Lillehoj HS and Min W, 2011. Protective effects of Aloe vera-based diets in Eimeria maximainfected broiler chickens. Experimental Parasitology 127: 322-325.
- Zaman MA, Iqbal Z, Abbas RZ and Khan MN, 2012. Anticoccidial activity of herbal complex in broiler chickens challenged with *Eimeria tenella*. Parasitology 139: 237-243.
- Zhang DF, Xu H, Sun BB, Li JQ, Zhou QJ, Zhang HL and Du AF, 2012. Adjuvant effect of ginsenoside-based nanoparticles (ginsomes) on the recombinant vaccine against *Eimeria tenella* in chickens. Parasitology Research 110: 2445-2453.
- Zhang Z, Huang J, Li, M, Sui Y, Wang S, Liu L, Xu L, Yan R, Song X and Li X, 2014. Identification and molecular characterization of microneme 5 of *Eimeria acervulina*. PloS One 9: e115411.
- Zhang L, Ren D, Zhou J, Peng G, Shu G, Yuan Z, Shi F, Zhao L, Yin L, Fan G, Liu C and Fu, H, 2018. Toltrazuril mixed nanomicelle delivery system based on sodium deoxycholate–Brij C20 polyethylene ether–triton x100: Characterization, solubility, and bioavailability study. Colloids and Surfaces B: Biointerfaces 163, 125-132.
- Zhang X, Xu G, Gadora K, Cheng H, Peng J, Ma Y, Ding Y, 2018b. Dual-sensitive chitosan derivative micelles for site-specific drug release in the treatment of chicken coccidiosis. RSC Advances 8: 14515-14526.
- Zhang K, Li X, Na C, Abbas A, Abbas RZ and Zaman MA, 2020. Anticoccidial effects of *Camellia sinensis* (green tea) extract and its effect on blood and serum chemistry of broiler chickens. Pakistan Veterinary Journal 40: 77-80.
- Zhao PY and Kim IH, 2015. Effect of direct-fed microbial on growth performance, nutrient digestibility, fecal noxious gas emission, fecal microbial flora and diarrhea score in weanling pigs. Animal Feed Science and Technology 200: 86-92.